

Rhode Island: Disability Employment Statistics

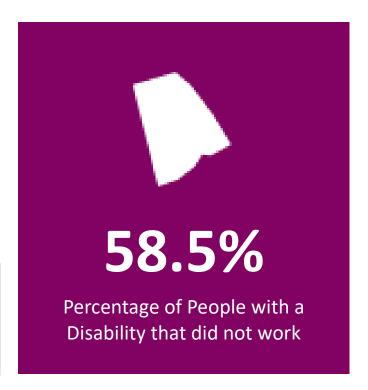
Rhode Island By the Numbers:

Population and Employment Statistics¹

Working Age Population with a Disability (18-64): 72,690

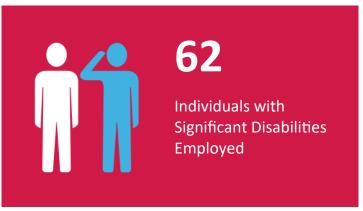
Percentage that did not work by Disability Type

Cognitive	67.4%
Hearing	44%
Ambulatory	72.3%
Visual	61.7%



SourceAmerica/AbilityOne Network By the Numbers²

 $2\ nonprofit\ agencies\ headquartered\ in\ Rhode\ Island\ participated\ in\ the\ program\ as\ SourceAmerica\ "/AbilityOne\ "\ authorized\ providers.$








¹ Data from 2019 American Community Survey - https://data.census.gov/cedsci/

² Fiscal Year 2022

About SourceAmerica

SourceAmerica connects government customers and other organizations to a national network of AbilityOne® authorized providers that hire a talented segment of the workforce—people with disabilities. Established in 1974, SourceAmerica is committed to increasing economic and social inclusion and advocating for a more accessible future of work for people with disabilities. SourceAmerica, an AbilityOne® authorized enterprise, harnesses the momentum and boosts the capability of its network and customers as a leading job connector for the disability community. To learn more, visit SourceAmerica.org and follow @SourceAmerica on Facebook, Twitter, Instagram, and LinkedIn.



SourceAmerica Nonprofit Agencies Headquartered in Rhode Island

- AccessPoint RI
- James L. Maher Center

Other Nonprofit Agencies with AbilityOne Contracts in Rhode Island

- CW Resources, Inc.
- Global Connections to Employment, Inc.